

Canvas Logs and Gradebook History

Instructors can see when students have submitted assignments in the Canvas course and see the gradebook history for students.



Canvas Logs: Student Access Report

Go to **People** in the Navigation Menu.

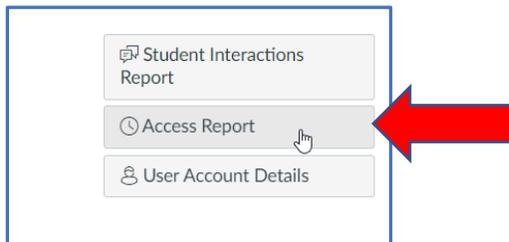


Click on a Student's name from the class roster.

4 invitations haven't been accepted. Resend

Name	Login ID	SIS ID	Section	Role
 Jason W. Learner	03jwlearner	03jwlearner	LEARN 111 Canvas Tutorials	Student

Choose **Access Report**



The list of the time and activities viewed will appear for the student.

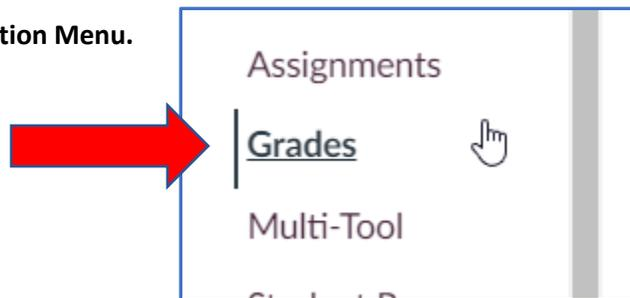
Nicholas Westveer Access Report

Content	Times Viewed	Times Participated	Last Viewed
 Jason W. Learner	1		1 minute ago
 Nicholas Westveer	1		1 minute ago
 Course Home	238		18 hours ago
 GTCC Canvas Banner.PNG	57		18 hours ago
 Course Pages	22		18 hours ago
 Cyber Café Q & A	4		23 hours ago
 Course Modules	45		23 hours ago
 Course Quizzes	52		Sep 28, 2022 11:28AM
 Course Grades	48		Sep 28, 2022 10:37AM

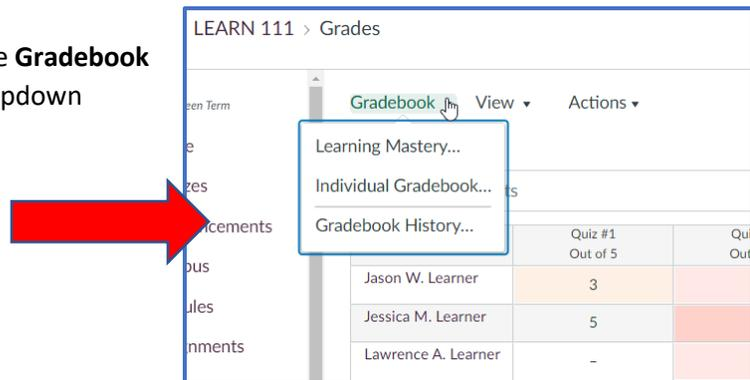
Gradebook History

To see the Gradebook History.

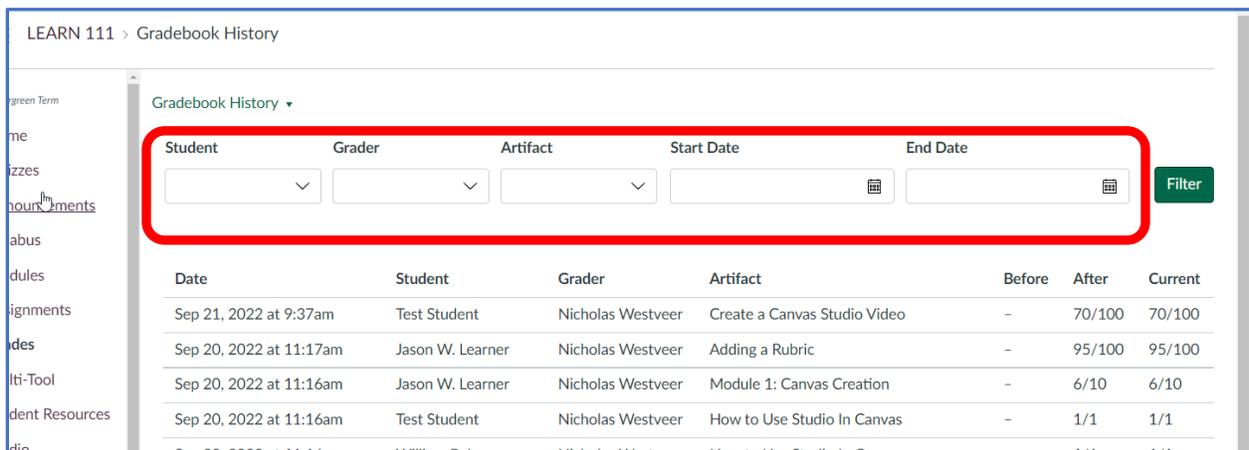
Go to **Grades** from the **Navigation Menu**.



In the upper left corner – Switch from the **Gradebook View** to **Gradebook History** from the dropdown menu.



You can use the Category Drop Down boxes to search the log.

A screenshot of the 'LEARN 111 > Gradebook History' page. A red box highlights the search filters at the top: 'Student', 'Grader', 'Artifact', 'Start Date', and 'End Date'. Below the filters is a table with columns for 'Date', 'Student', 'Grader', 'Artifact', 'Before', 'After', and 'Current'.

Date	Student	Grader	Artifact	Before	After	Current
Sep 21, 2022 at 9:37am	Test Student	Nicholas Westveer	Create a Canvas Studio Video	-	70/100	70/100
Sep 20, 2022 at 11:17am	Jason W. Learner	Nicholas Westveer	Adding a Rubric	-	95/100	95/100
Sep 20, 2022 at 11:16am	Jason W. Learner	Nicholas Westveer	Module 1: Canvas Creation	-	6/10	6/10
Sep 20, 2022 at 11:16am	Test Student	Nicholas Westveer	How to Use Studio In Canvas	-	1/1	1/1

Student – Choose individual student by name.

Grader – You can choose between Teachers/TA's in the course

Artifact – * This you can choose the name of the activity or quiz.

Start Date – When opened.

End Date – When closed.